

Finola O'Sullivan CNS
Health Promotion Coordinator, Continence Advisor
Presentation on behalf of
Our Lady's Hospital, Navan, Signage Group

finola.osullivan@hse.ie





Hospital signage, Wayfinding in complex buildings.

Wayfinding -

is a collective term describing features in a building or environment that facilitate orientation and navigation.

According to National Adult Literacy Agency (NALA) one in 5 people admit to having difficulty understanding the signs and directions in Irish hospitals most of the time.

Omnibus Health Literacy Survey, NALA/MSD, 2007.











Today's presentation

- Describe our hospital signage and wayfinding work
- Why, who, how
- Show you our planned approach
- Share knowledge gained
- Give you some hints and tips






Why bother, sure aren't we grand?

- Re-allocation of departments
- Need for generic names (future proof)
- New Emergency Department building
- Smarten our appearance
- Implement best practice in health literacy
- Anecdotal, constant asking for directions
- A people friendly hospital and people friendly building
- Opportunity to improve communication and the patient, visitor and staff experience
- Build public confidence
- First impressions count



Best practice for signage wayfinding

- Literacy friendly
- Age friendly
- Dementia friendly
- Consistent design
- Appropriately placed





Literacy Audit



Wayfinding

AND SIGNING SYSTEMS

GUIDANCE FOR HEALTHCARE FACILITIES

(supersedes HTM 65 'Signs')

London: The Stationery Office

efm-standards

×

What did we learn? Audit, conversations and documents.

Signage and wayfinding in old buildings is complicated.

No 'one size fits all'

People ask receptionist for:

- directions to a ward,
- patient enquiry,
- change for car parking; and
- general directions.

All staff audited:

- had been asked for directions;, and
- agreed signage needed improvement.

External audit by Age Friendly Ireland highlighted;

- our good work (new ED signage) and,
- our deficits (mismatched signage).
- Ward names are not appropriate ('male' and 'female')



What did we learn?, continued

Key signage style and design features including:

- clear colour contrast,
- adequate font style and size,
- use symbols,
- consistent placement ,
- avoid suspended signs,
- use matt finish,
- have good lighting at signage;
- correctly use of the HSE Logo, and
- meets Irish language requirements.

Wayfinding is an element in standards for:

- dementia friendly wards,
- age friendly access,
- literacy friendly writing /plain English: and
- access for reduced mobility.



×

Who? Our Signage Group

Representative committee

Lead by Health Promotion Coordinator and Intern

Chair Hospital Manager

Meetings with agenda and actioned minutes
Sub group for Intern appointment from the Job bridge scheme

Used email communication as much as possible



۰

How? Our project plan

HSE Change Model to implement our project

Phase one, Research, audit, knowledge and completion of new Emergency Department signage

Phase two, Agree to identify wards by number

Phase three, Temporary homemade signs erected; positive feedback

100 new signs required including; directory at reception, department directional signage, and department and ward entrance signage.

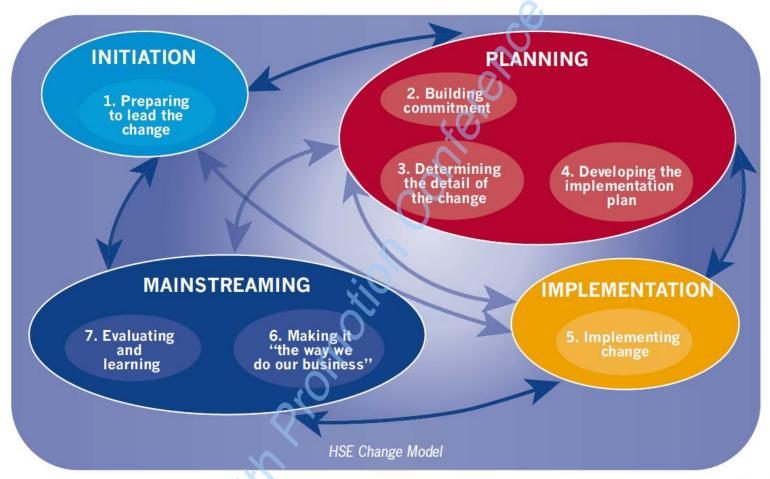
Meetings with signage companies (design and price)

Outcome, We await approval for funding .Research based relevant



HSE Change Model

https://www.hseland.ie





×

Top tips for Wayfinding in complex hospital building

- Hire an Intern! Plan the work
- Keep notes and photographs
- Conduct a slow walkabout, listen look and learn
- Know your building's future
- Who uses your building ? seek their opinion
- What is the natural traffic pattern?
- Use best practice guidance
- Test sample signage and ask for feedback
- Work with a good sign writer
- Involve a team, Keep a log, ongoing report
- Engage an external audit (Age Friendly Ireland)
- Email everyone you know!





General Hospital & Regional Orthopaedic Unit ICU CCU ED MAU Occupancy130 including day beds (general orthopaedic endoscopy and medical assessment)

OPD, Specialist Services in Diabetes
Rheumatology Heart Failure.
Campus includes Community,
Child and Family Services, Dental,
Department of Psychiatry, Concanacht na Seirbhíse Sláinte
Health Service Executive


















Clutter



National Visiting Guidance
Our Lady's Hospital, Navan

PLEASE NOTE

With effect from 1/4/2007

DAILY VISITING TIMES

3.00 p.m. to 4.30 p.m. 6.30 p.m. to 8.30 p.m.

Children under 12 years, with the exception of the patient's own children, should not be brought to visit

Reception / Enquiries

All Departments Except Orthopaedics

Coffee Shop

Confusing information











Arrows
'all over the shop'



LADY'S HOSPITAL NAVAN

CCTV
ages are being corded for the pose of crime evention and alth & Safety.

e system manager y be contacted on: 046 9021210



Regional Orthopaedic Unit

Crthopaedic Wards

Intensive Care/High Dependency Unit

Pre-Admission Assessment Service

Orthopaedic Nay Services Unit





Arrows
'all over the shop'
Sign high up on wall





CLEAN HANDS SAVE LIVES

All patients, visitors and staff: Pl

can your hands with the gel provided





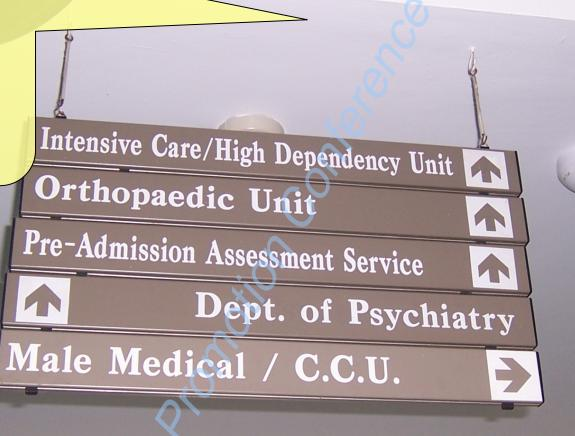




Unavoidable suspended sign

Font not consistent

Arrows both sides













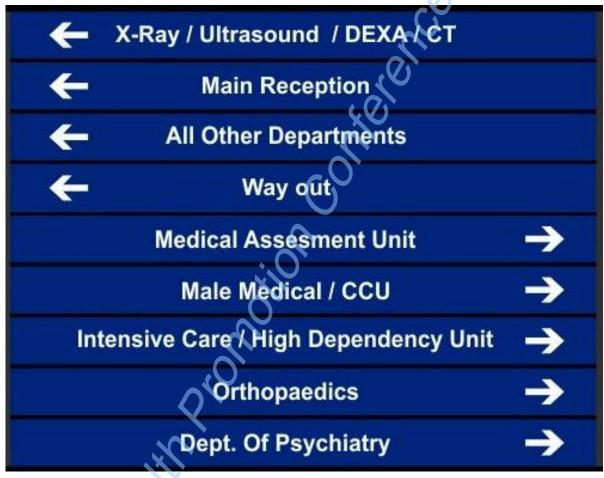






- Arrows all 'over the shop'
- Varied font
- Varied alignment
- Extra coffee sign!
- Abbreviated words
- Use of /
- Extra capital letters
- No Irish









Feidhmeannacht na Seirbhíse Sláinte Health Service Executive

Age Friendly Ireland audit in progress

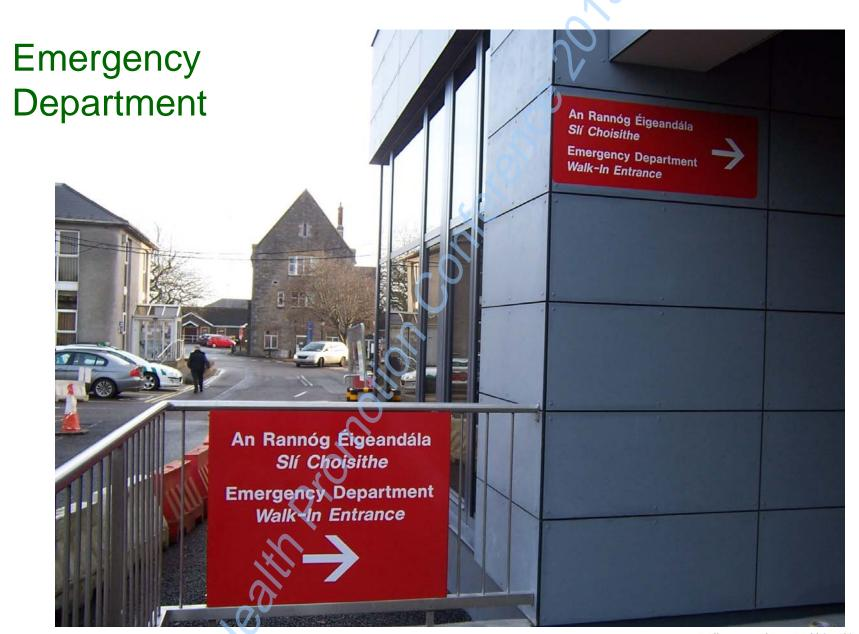















Feidhmeannacht na Seirbhíse Sláinte Health Service Executive











Light on dark background.
Symbols only

















Feidhmeannacht na Seirbhíse Sláinte Health Service Executive








After



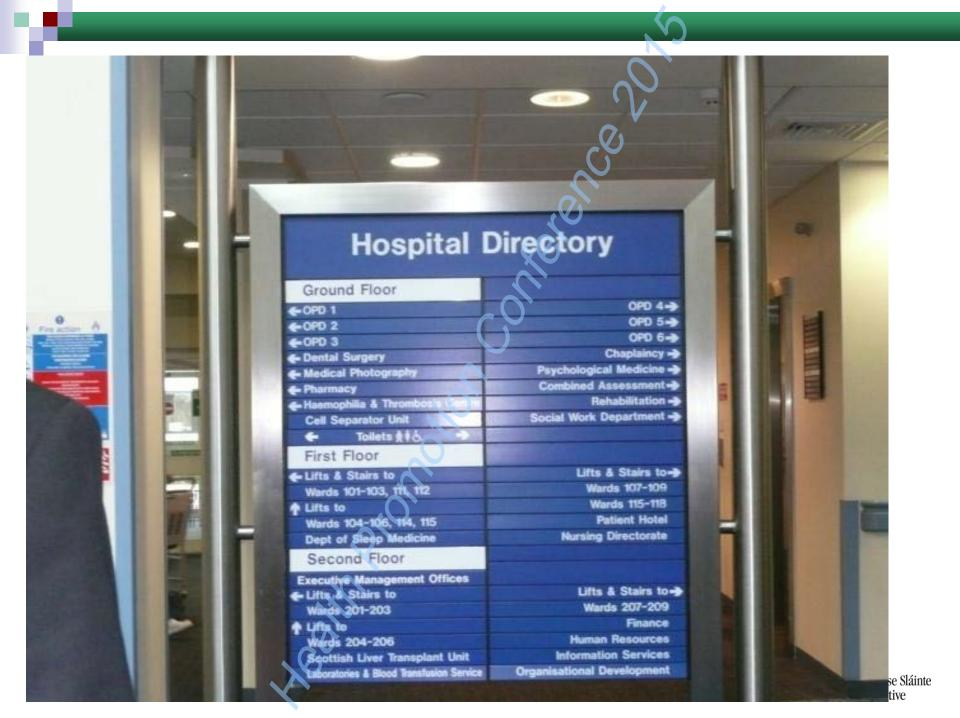




Using landmarks for wayfinding

'up the corridor past the statue on the right'






7

To recap

- Wayfinding in old complex buildings is complicated
- Hire an Intern! Plan and revise
- Keep notes and photographs
- Conduct a slow walkabout, listen look and learn
- Know your building function
- Who uses your building ? seek their opinion
- What is the natural traffic pattern?
- Use best practice guidance
- Test sample signage and ask for feedback
- Work with a good sign writer
- Involve a team, Keep a log, ongoing report
- Engage an external audit (Age Friendly Ireland)
- Email everyone you know!





Krzywy Domek. Poland

http://krzywydomek

